

Azyzah Theatre English Educational Theatre

Fun Fair Murder Mystery Student/Teacher Material Exercises for students* (During & After the performance)

This Student / Teacher Pack contains lesson plans related to the interactive performance of the Fun Fair Murder Mystery. All lessons are a supplement to the show for year 4 & 5 and may be adapted to each level as teachers see fit.

Azyzah Theatre may be contacted for guidance related to all lessons.

Contact:

Vanessa Gendron (Director, Creator) tel. (+420) 608 454 655 email. azyzahgendron@gmail.com facebook: <u>Azyzah.Entertainment</u> www.azyzah.com

FOCUS

We focus on giving the students the tools to understand the basic story of the Fun Fair Murder Mystery.

Supporting materials are:

-Basic Story Line -Worksheets -Communicative English (asking simple questions, describing people)

Comprehension

Basic Storyline

The Fun Fair Murder Mystery begins with Mr.Suits performing in a fun fair. To his surprise when he presents his assistant Kiki, she seems to have been taken away. As she been kidnapped or murdered?

Mr.Suits and the students find a video camera with footage that will help them to find out what happened to Kiki. Together they will watch the video which plays live on stage. They will watch each moment that Kiki lived at the fun fair with the different characters she met. They will figure out what happened to Kiki!

In this thrilling adventure students will encounter different suspects such as :

A Vampire, a Werewolf, a clown and Dr. Frankenstein.

The Investigation

Try and answer the questions correctly by using the word bank.

a werewolf, a vampire, a clown, Dr.Frankenstein

Who was the first person Kiki met?

Who was the second person Kiki met?_____

Who was the third person Kiki met?_____

Who was the fourth person Kiki met?_____

CLUES

Draw the 4 clues found during the investigation. The clues are the last moments of each scene between Kiki and the people she meets at the Fun Fair.

1st CLUE * Werewolf

2nd CLUE * THE CLOWN

3rd CLUE * VAMPIRE

4th CLUE * Dr.FRANKENSTEIN

Descriptions

Describe the following characters in the FUN FAIR Murder Mystery SHOW by using the opposites, colour and clothing word bank found on pages 10-14. **For example:** *My teacher is young, strong and pretty. Her hair is black and her eyes are blue. She has a blue skirt and red hair.*

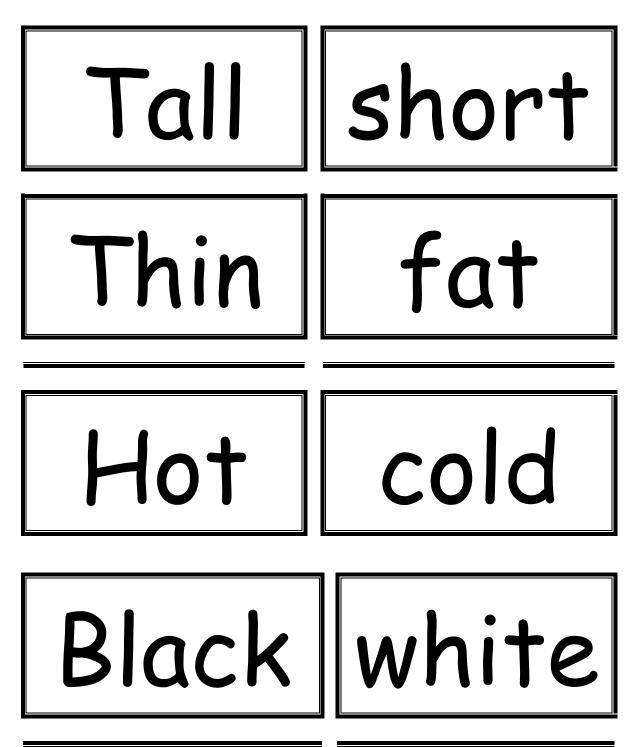
The Characters		
Mr.Suits is		
Kiki is	 	
The Vampire is		
The Werewolf is		
The Clown is		
	· · · · · · · · · · · · · · · · · · ·	

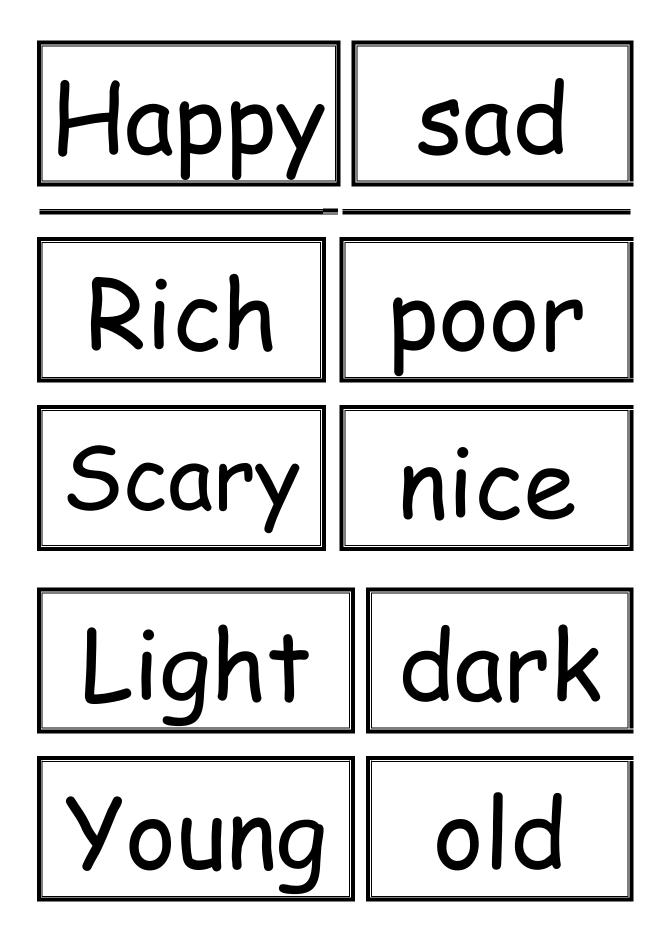
Communication

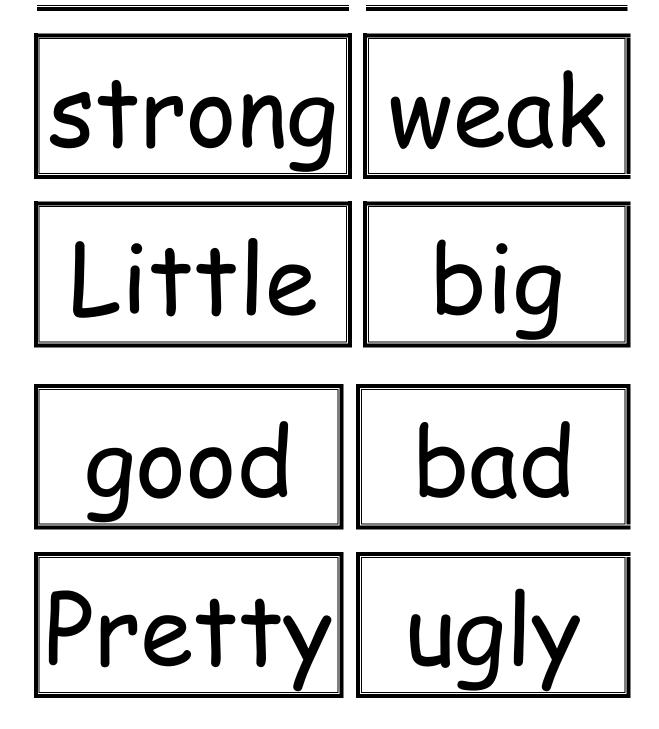
With a partner describe one of the characters in the play by using words from the word bank and have them draw the picture you are describing. This activity can also be done by describing a friend in the classroom.

Word Bank 1 – Opposites

These opposites can also be cut out and used as a memory game by matching opposites.







Colours

Help Mr.Suits & Kiki spell the colours correctly.

D	Е	R_			
Ρ	K	I	N		
R	0	Ν	W	В_	
0	Y	Е	L	L	W
Е	L	U	В		
Е	L	Ρ	Ρ	U	R
R	Е	Ν	Е	G_	
L	A	K	С	В_	
Н	I	т	Е	W_	

Word Bank 3 – Clothes

Students can also use this word bank as a read and match exercise for practise.

